

## N<sup>o</sup> 2 to 199



FIM: ALWAYS ON TOP LEFT OF THE FRONT PLATE 1x on the Front Plate 1x on each Side Plate 57x40mm min. Respect the clearspace around the logo



### AMV:

FRONT PLATE: 2x WITH FREE POSITIONNING BUT TO BE PLACED AT THE BOTTOM WHEN POSSIBLE (DEPENDING ON THE AVAILABLE SPACE) SIDE PLATES: 1x WITH FREE POSITIONING 85x38mm min. Respect the white background and its clearspace.



### Enduro-Class:

ALWAYS ON TOP RIGHT OF THE FRONT PLATE Choose the logo depending on your class 1x on the Front Plate 1x on each Side Plate (cuting the trail of mud is possible on the Side Plates, not on the Front Plate) Height 36mm



mbers: No restrictions as long as you follow the new number system Font family is free


**DOWNLOAD LOGOS**  $\mathbf{V}$ 

https://www.dropbox.com/sh/0qhnjipouy5vntl/AACBCvAAfOz8NpjDO5ezkBR9a?dl=0

enduro FIM 57x40mm 57x40mm DIIII. FIM Amu enduro BLACK // RAL 9005

Cuting the logo here is possible. NEVER CUT THE FONT









## N<sup>o</sup> 2 to 199



FIM: ALWAYS ON TOP LEFT OF THE FRONT PLATE 1x on the Front Plate 1x on each Side Plate 57x40mm min. Respect the clearspace around the logo



#### AMV:

FRONT PLATE: 2x WITH FREE POSITIONNING BUT TO BE PLACED AT THE BOTTOM WHEN POSSIBLE (DEPENDING ON THE AVAILABLE SPACE) SIDE PLATES: 1x WITH FREE POSITIONING 85x38mm min. Respect the white background and its clearspace.



### Enduro-Class:

ALWAYS ON TOP RIGHT OF THE FRONT PLATE Choose the logo depending on your class 1x on the Front Plate 1x on each Side Plate (cuting the trail of mud is possible on the Side Plates, not on the Front Plate) Height 36mm



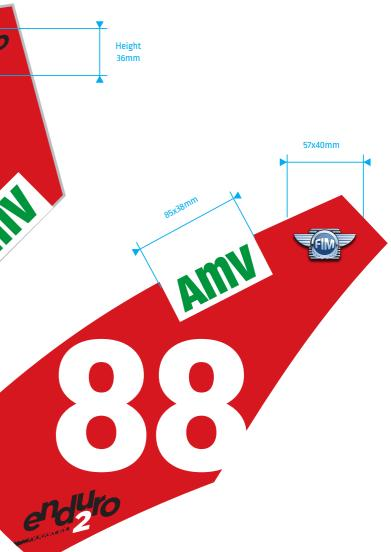
mbers: No restrictions as long as you follow the new number system Font family is free

DOWNLOAD LOGOS  $\mathbf{V}$ 

https://www.dropbox.com/sh/0qhnjipouy5vntl/AACBCvAAfOz8NpjDO5ezkBR9a?dl=0

FIM 57x40mm 57x40mm All RED // RAL 3020 Cuting the logo here is possible. NEVER CUT THE FONT









## N<sup>o</sup> 2 to 199



FIM: ALWAYS ON TOP LEFT OF THE FRONT PLATE 1x on the Front Plate 1x on each Side Plate 57x40mm min. Respect the clearspace around the logo



### AMV:

FRONT PLATE: 2x WITH FREE POSITIONNING BUT TO BE PLACED AT THE BOTTOM WHEN POSSIBLE (DEPENDING ON THE AVAILABLE SPACE) SIDE PLATES: 1x WITH FREE POSITIONING 85x38mm min. Respect the white background and its clearspace.



#### Enduro-Class:

ALWAYS ON TOP RIGHT OF THE FRONT PLATE Choose the logo depending on your class 1x on the Front Plate 1x on each Side Plate (cuting the trail of mud is possible on the Side Plates, not on the Front Plate) Height 36mm



mbers: No restrictions as long as you follow the new number system Font family is free



https://www.dropbox.com/sh/0qhnjipouy5vntl/AACBCvAAfOz8NpjDO5ezkBR9a?dl=0









## N<sup>o</sup> 2 to 199



FIM: ALWAYS ON TOP LEFT OF THE FRONT PLATE 1x on the Front Plate 1x on each Side Plate 57x40mm min. Respect the clearspace around the logo



#### AMV:

FRONT PLATE: 2x WITH FREE POSITIONNING BUT TO BE PLACED AT THE BOTTOM WHEN POSSIBLE (DEPENDING ON THE AVAILABLE SPACE) SIDE PLATES: 1x WITH FREE POSITIONING 85x38mm min. Respect the white background and its clearspace.



#### Enduro-Class:

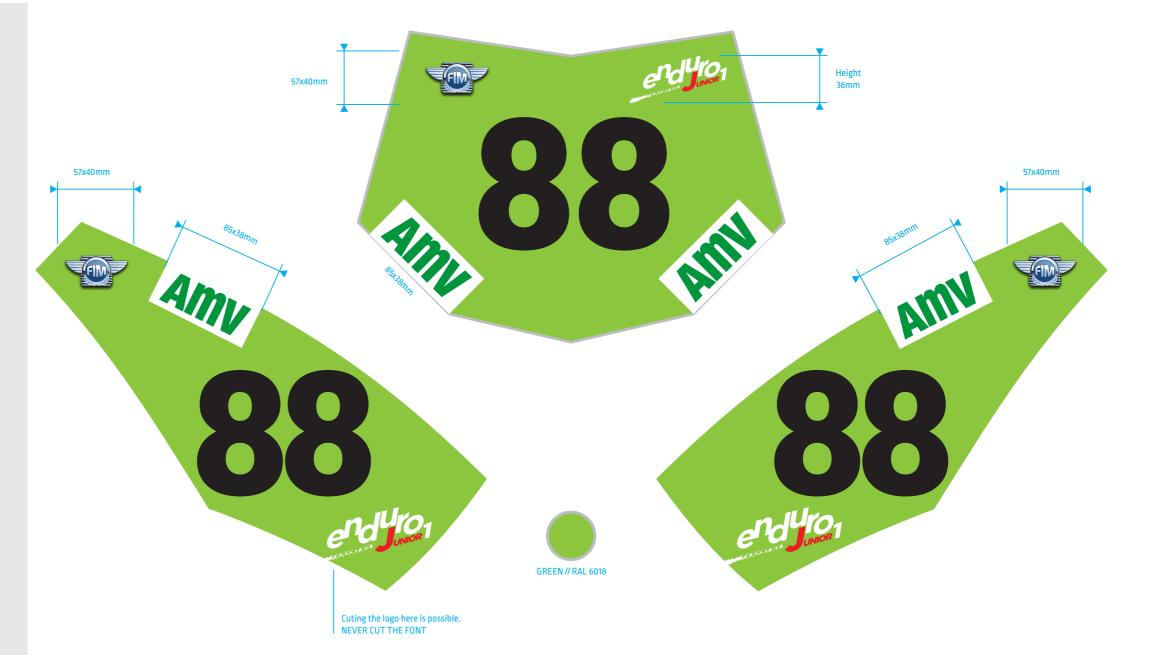
ALWAYS ON TOP RIGHT OF THE FRONT PLATE Choose the logo depending on your class 1x on the Front Plate 1x on each Side Plate (cuting the trail of mud is possible on the Side Plates, not on the Front Plate) Height 36mm



mbers: No restrictions as long as you follow the new number system Font family is free

**DOWNLOAD LOGOS**  $\mathbf{V}$ 

https://www.dropbox.com/sh/0qhnjipouy5vntl/AACBCvAAfOz8NpjDO5ezkBR9a?dl=0









## N<sup>o</sup> 2 to 199



FIM: ALWAYS ON TOP LEFT OF THE FRONT PLATE 1x on the Front Plate 1x on each Side Plate 57x40mm min. Respect the clearspace around the logo



### AMV:

FRONT PLATE: 2x WITH FREE POSITIONNING BUT TO BE PLACED AT THE BOTTOM WHEN POSSIBLE (DEPENDING ON THE AVAILABLE SPACE) SIDE PLATES: 1x WITH FREE POSITIONING 85x38mm min. Respect the white background and its clearspace.



### Enduro-Class:

ALWAYS ON TOP RIGHT OF THE FRONT PLATE Choose the logo depending on your class 1x on the Front Plate 1x on each Side Plate (cuting the trail of mud is possible on the Side Plates, not on the Front Plate) Height 36mm




mbers: No restrictions as long as you follow the new number system Font family is free

**DOWNLOAD LOGOS**  $\mathbf{V}$ 

https://www.dropbox.com/sh/0qhnjipouy5vntl/AACBCvAAfOz8NpjDO5ezkBR9a?dl=0

enduro2 FIM 57x40mm 57x40mm Am Amy enduro 2 GREEN // RAL 6037 Cuting the logo here is possible. NEVER CUT THE FONT









## N<sup>o</sup> 2 to 199



FIM: ALWAYS ON TOP LEFT OF THE FRONT PLATE 1x on the Front Plate 1x on each Side Plate 57x40mm min. Respect the clearspace around the logo



#### AMV:

FRONT PLATE: 2x WITH FREE POSITIONNING BUT TO BE PLACED AT THE BOTTOM WHEN POSSIBLE (DEPENDING ON THE AVAILABLE SPACE) SIDE PLATES: 1x WITH FREE POSITIONING 85x38mm min. Respect the white background and its clearspace.



#### Enduro-Class:

ALWAYS ON TOP RIGHT OF THE FRONT PLATE Choose the logo depending on your class 1x on the Front Plate 1x on each Side Plate (cuting the trail of mud is possible on the Side Plates, not on the Front Plate) Height 36mm




mbers: No restrictions as long as you follow the new number system Font family is free

**DOWNLOAD LOGOS**  $\mathbf{V}$ 

https://www.dropbox.com/sh/0qhnjipouy5vntl/AACBCvAAfOz8NpjDO5ezkBR9a?dl=0

enduro FIM 57x40mm 57x40mm Am Amv enduro BLUE // RAL 5005 Cuting the logo here is possible. NEVER CUT THE FONT









## N<sup>o</sup> 401 to 499



FIM: ALWAYS ON TOP LEFT OF THE FRONT PLATE 1x on the Front Plate 1x on each Side Plate 57x40mm min. Respect the clearspace around the logo

## Magnorange<sup>®</sup>



Magnorange: FRONT PLATE: 2x WITH FREE POSITIONNING BUT TO BE PLACED AT THE BOTTOM WHEN POSSIBLE (DEPENDING ON THE AVAILABLE SPACE) SIDE PLATES: 1x WITH FREE POSITIONING 90mm min. May be cut on the top or bottom only if the orange box is extended

### Enduro-Class:

ALWAYS ON TOP RIGHT OF THE FRONT PLATE Choose the logo depending on your class 1x on the Front Plate 1x on each Side Plate (cuting the trail of mud is possible on the Side Plates, not on the Front Plate) Height 36mm



No restrictions as long as you follow the new number system Font family is free


**DOWNLOAD LOGOS** 

https://www.dropbox.com/sh/0qhnjipouy5vntl/AACBCvAAfOz8NpjDO5ezkBR9a?dl=0

enduro FIM 57x40mm 423 57x40mm Hagno onge Magnorange\* enduro PURPLE // RAL 4006 Cuting the logo here is possible. NEVER CUT THE FONT



2022







## N° 501 to 599



FIM: ALWAYS ON TOP LEFT OF THE FRONT PLATE 1x on the Front Plate 1x on each Side Plate 57x40mm min. Respect the clearspace around the logo



### AMV:

FRONT PLATE: 2x WITH FREE POSITIONNING BUT TO BE PLACED AT THE BOTTOM WHEN POSSIBLE (DEPENDING ON THE AVAILABLE SPACE) SIDE PLATES: 1x WITH FREE POSITIONING 85x38mm min. Respect the white background and its clearspace.



#### Enduro-Class:

ALWAYS ON TOP RIGHT OF THE FRONT PLATE Choose the logo depending on your class 1x on the Front Plate 1x on each Side Plate (cuting the trail of mud is possible on the Side Plates, not on the Front Plate) Height 36mm



No restrictions as long as you follow the new number system Font family is free

**DOWNLOAD LOGOS**  $\mathbf{V}$ 

https://www.dropbox.com/sh/0qhnjipouy5vntl/AACBCvAAfOz8NpjDO5ezkBR9a?dl=0









## N° 601 to 699



FIM: ALWAYS ON TOP LEFT OF THE FRONT PLATE 1x on the Front Plate 1x on each Side Plate 57x40mm min. Respect the clearspace around the logo



### AMV:

FRONT PLATE: 2x WITH FREE POSITIONNING BUT TO BE PLACED AT THE BOTTOM WHEN POSSIBLE (DEPENDING ON THE AVAILABLE SPACE) SIDE PLATES: 1x WITH FREE POSITIONING 85x38mm min. Respect the white background and its clearspace.



#### Enduro-Class:

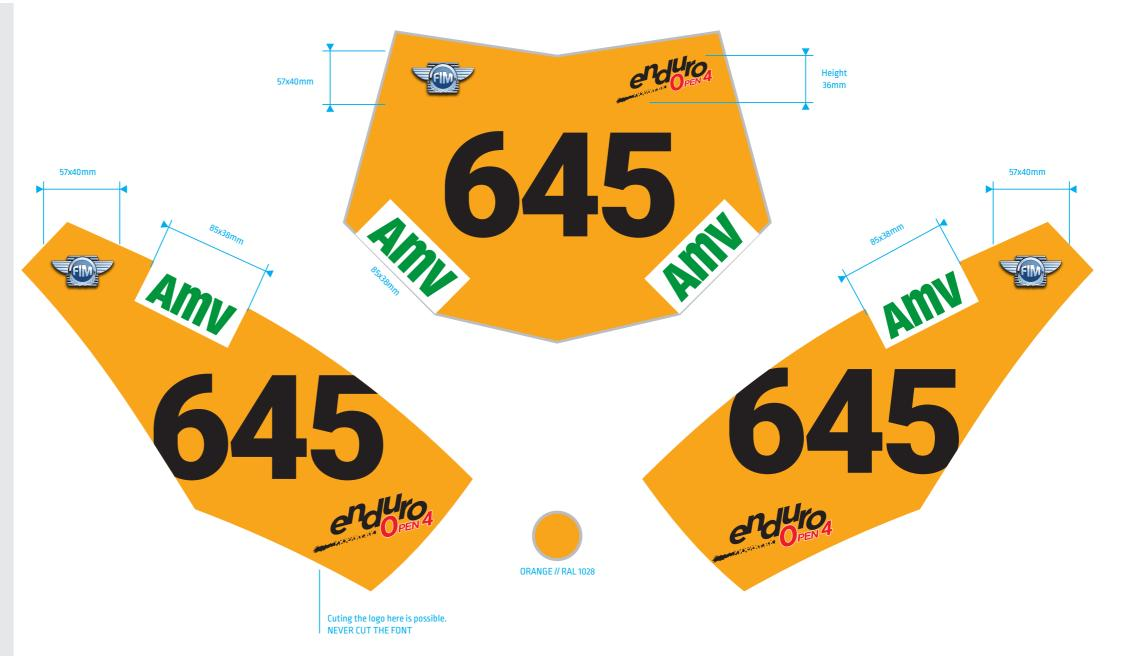
ALWAYS ON TOP RIGHT OF THE FRONT PLATE Choose the logo depending on your class 1x on the Front Plate 1x on each Side Plate (cuting the trail of mud is possible on the Side Plates, not on the Front Plate) Height 36mm



No restrictions as long as you follow the new number system Font family is free

**DOWNLOAD LOGOS** 

https://www.dropbox.com/sh/0qhnjipouy5vntl/AACBCvAAfOz8NpjDO5ezkBR9a?dl=0









## Nº 701 to 799



FIM: ALWAYS ON TOP LEFT OF THE FRONT PLATE 1x on the Front Plate 1x on each Side Plate 57x40mm min. Respect the clearspace around the logo



#### AMV:

FRONT PLATE: 2x WITH FREE POSITIONNING BUT TO BE PLACED AT THE BOTTOM WHEN POSSIBLE (DEPENDING ON THE AVAILABLE SPACE) SIDE PLATES: 1x WITH FREE POSITIONING 85x38mm min. Respect the white background and its clearspace.



#### Enduro-Class:

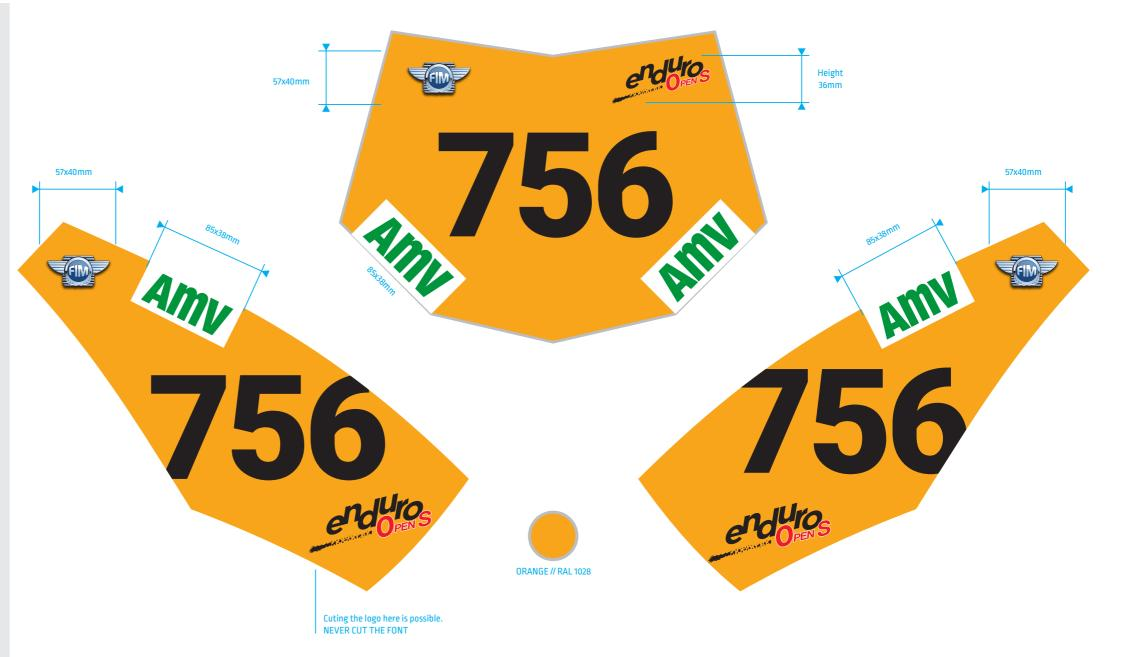
ALWAYS ON TOP RIGHT OF THE FRONT PLATE Choose the logo depending on your class 1x on the Front Plate 1x on each Side Plate (cuting the trail of mud is possible on the Side Plates, not on the Front Plate) Height 36mm



No restrictions as long as you follow the new number system Font family is free

**DOWNLOAD LOGOS** 

https://www.dropbox.com/sh/0qhnjipouy5vntl/AACBCvAAfOz8NpjDO5ezkBR9a?dl=0





2022

